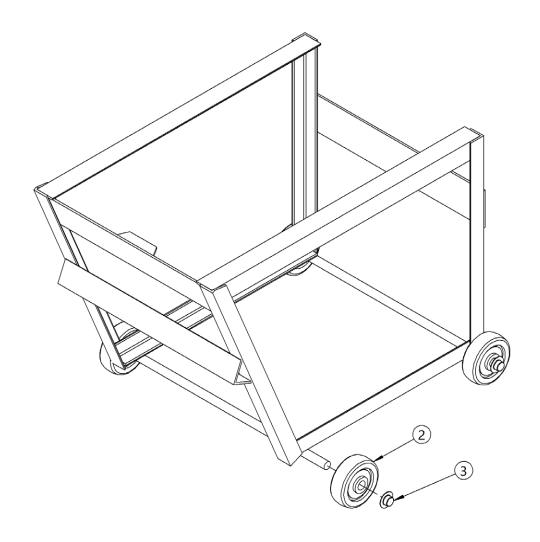


Model 46 15-Gallon Drum Cradle

Parts Diagram of Morse Model 46 15-Gallon Drum Cradle



ITEM NO.	PART NUMBER	DESCRIPTION	QTY.
1	2999-P	FRAME WELD, 46	1
2	210-P	WHEEL, MORTUF 3" X 1/2"BORE 36	4
3	715-P	CAP, HUB, PUSH-ON, 1/2"	4

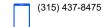



WARNING: This product can expose you to chemicals including barium sulfate, cobalt, titanium dioxide, and 2-methylimidazole, which are known to the State of California to cause cancer, and bisphenol-A, which is known to the State of California to cause birth defects or other reproductive harm. For more information go to www.P65Warnings.ca.gov





service@morsedrum.com







CE Declaration of Conformity

Model 46 Drum Cradle

CE Declaration of Conformity

This product has been tested to the current appropriate standards and is in compliance with the following

Machinery Directive: 2006/42/EC

Standard: EN 60204 Safety of Machinery

Manufacturer's Name: MORSE Mfg. Co., Inc.

Manufacturer's Address: 103 Kuhn Rd.

Syracuse, NY 13208

Product: Drum Cradle
Model: Model 46
Serial Number: 400000 and up

This Certificate of Compliance issued 2022 is valid for the test sample of the product specified above and that it conforms to the Directive(s) and Standard(s).

Signature: Nath R. Oulu

Nathan Andrews

President

Morse Manufacturing Company, Inc.

103 Kuhn Rd.

Syracuse, New York, USA 13208

Phone: (315)-437-8475 Fax: (315)-437-1029



Drum Cradles and Dollies


MADE IN USA



Model 14

Model

14-SS





Model 34-5

Drum Cradle Trucks

Rugged angle iron construction. 3" (7.6 cm) MORTUF polyolefin wheels. Handle 55-gallon (210 liter) steel drum.

Capacity: 700 Lb. (318 kg)

Model 40 Drum Cradle shown with Model 31 Tipping Lever (sold separately)

Model 40-30 is for a 30-gallon steel drum.

Tipping Lever

Model 31 Tipping Lever is for one-person loading of a heavy drum onto Model 40. Built with 40" (101.6 cm) steel tubing and malleable iron double hook. Shown above with Model 40.

Model 36 easy-to-load drum cradle with a builtin retractable tipping lever for a 55-gallon (210 liter) steel drum. Heavy steel welded construction with four 3" MORTUF polyolefin wheels.



Capacity: 500 Lb. (227 kg)

Model 36-SS made of type 304 stainless steel with bead blast finish.

Model 46 is specifically designed to handle a 15-gallon (57 liter) steel drum. Has four 3" (7.6 cm) polyolefin wheels. Rock-over loading



eliminates manual lifting.

Capacity: 500 Lb. (227 kg)

Model 32 **Drum Upender**

Provides leverage to move horizontal drum to upright

IMPORTANT: NOT designed to safely lower an upright



Round Drum Dollies have a wide stance base with four 3" (7.6 cm) MORTUF polyolefin swivel casters for easy moving of a heavy drum. Dollies handle a steel, plastic or fiber drum.

Model 14 55-Gallon (210 liter) Round Drum Dolly

Model 14M Spark Resistant 55-Gallon (210 liter) Round Drum Dolly

Model 14-30 30-Gallon (114 liter) Round Dolly

Type 304 Stainless Steel with Bead Blast Finish

Model 14-SS Stainless Steel 55-Gallon (210 liter) Round Drum Dolly. Casters are bright-finished steel with MORTUF polyolefin wheels and stainless steel fasteners.

Model 14-SSC Stainless Steel Drum Dolly with stainless steel casters and polypropylene wheels. Square Drum Dollies have flat deck with four rounded corners turned up to hold drum in position. Useful if drum has spigot low on side of drum.

Model 34 55-Gallon (210 liter) Square Drum Dolly

Model 34-30 30-Gallon (114 liter) Square Dolly

Model 34-5 5-Gallon (19 liter) Saquare Dolly

Type 304 Stainless Steel with Bead Blast Finish Model 34-5SS Stainless Steel 5-Gallon Square Dolly

Model 34-SS Stainless Steel 55-Gallon Square Dolly

Model 34-30SS Stainless Steel 30-Gallon Dolly

OPTIONS for Any Morse Drum Dolly

Option 4959i-P Stainless steel casters with 3" (7.6 cm) polypropylene wheels

Option 5666i-P 3" (7.6 cm) Swivel casters with brake

Clamp+GO™ Dolly Handle

When pushing a drum dolly, lateral force at the top of the drum shifts over 70% of the weight to

the front dolly wheels. This can make the dolly

difficult to control, and potentially hazardous if

Make drum dollies easier and more safe to

the dolly wheels hit an obstruction, hole in floor.

move. Attach the patented Clamp+GO™ Dolly

Handle to a drum dolly. You then pull from the

with weight more evenly distributed on all dolly

bottom of drum to move it around. Provides greater control, and significantly reduces risks

Use the Clamp+GO™ with round drum dollies of various sizes. Adjust for 2", 2.5" or

3" (5.08, 6.35 or 7.62 cm) tall dolly sidewall.

Clamp+GO™ works with all Morse round drum

1



Patented Design

Model 24 Clamp+GO™ Dolly Handle (shown)

Model 24-SS Stainless Steel Clamp+GO™Dolly Handle with bead blast finish





morsedrum.com



service@morsedrum.com



(315) 437-8475

(Updated 26 Apr, 2021)



103 Kuhn Rd Syracuse, NY, 13208 USA

dollies, and with many other brands.



Drum Cradles and Dollies

Drum Cradles				
Model #	Description	Capacity		
40	Drum Cradle Truck for 55-gallon (210 liter) drum	700 Lb. (318 kg)		
40-30	Drum Cradle Truck for 30-gallon (114 liter) drum 700 Lb			
31	Tipping Lever for Model 40 or 40-30 -			
36	Drum Cradle Truck for 55-gallon (210 liter) drum 500 Lb. (227 kg)			
36-SS	Stainless Steel Drum Cradle Truck with bead blast finish. For 55-gallon (210 liter) drum 500 Lb. (227 kg)			
46	Drum Cradle Truck for 15-gallon (57 liter) drum	500 Lb. (227 kg)		
Drum Upender				
32	Drum Upender	500 Lb. (227 kg)		

MADE IN USA

Drum Dollies					
Model #	Description	For Diameter	Capacity		
14	Round Dolly for 55-gallon drum, steel casters with MORTUF polyolefin wheels	Up to 23" (58.4 cm)	1000 Lb. (454 kg)		
14M	Round Dolly with spark resistant parts, for 55-gallon drum, steel casters with MORTUF polyolefin wheels	Up to 23" (58.4 cm)	1000 Lb. (454 kg)		
14-SS	Round Dolly, bead blast type 304 stainless steel, for 55-gallon drum, steel casters with MORTUF polyolefin wheels	Up to 23" (58.4 cm)	1000 Lb. (454 kg)		
14-SSC	Round Dolly, bead blast type 304 stainless steel, for 55-gallon drum, stainless steel casters with polypropylene wheels	Up to 23" (58.4 cm)	1000 Lb. (454 kg)		
14-30	Round Dolly for 30-gallon drum, steel casters with MORTUF polyolefin wheels	Up to 20" (50.8 cm)	1000 Lb. (454 kg)		
14-30SS	Round Dolly, bead blast type 304 stainless steel, for 30-gallon drum, steel casters with MORTUF polyolefin wheels	Up to 20" (50.8 cm)	1000 Lb. (454 kg)		
34	Square Dolly for 55-gallon drum, steel casters with MORTUF polyolefin wheels	Up to 24" (61 cm)	1000 Lb. (454 kg)		
34-SS	Square Dolly, bead blast type 304 stainless steel, for 55-gallon drum, steel casters with MORTUF polyolefin wheels	Up to 24" (61 cm)	1000 Lb. (454 kg)		
34-30	Square Dolly for 30-gallon drum, steel casters with MORTUF polyolefin wheels	Up to 19.75" (50.2 cm)	1000 Lb. (454 kg)		
34-30SS	Square Dolly, bead blast type 304 stainless steel, for 30-gallon drum, steel casters with MORTUF polyolefin wheels	Up to 19.75" (50.2 cm)	1000 Lb. (454 kg)		
34-5	Square Dolly for 5-gallon pail, steel casters with MORTUF polyolefin wheels	12.5" (31.75 cm)	200 Lb. (91 kg)		
34-5SS	Square Dolly, bead blast type 304 stainless steel, for 5-gallon pail, steel casters with MORTUF polyolefin wheels	12.5" (31.75 cm)	200 Lb. (91 kg)		

	Options and Accessories for Drum Dollies			
Option #	Description			
4959i-P	Stainless steel casters with polypropylene wheels on any Morse drum dolly.			
5666i-P	3" Swivel casters with brake			
24	Clamp+GO™ Dolly Handle			
24-SS	Stainless Steel Clamp+GO [™] Dolly Handle with bead blast finish			