

EH15T Moving Mast Walkie Reach Truck

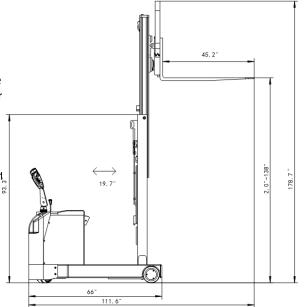


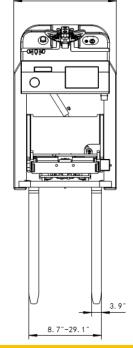
Model		EH15T	
Lift		Electric	
Drive		Electric	
Load capacity	(lb.)	3300	
Load center distance	(in)	24	
Lifting height	(in)	138	
Lowered mast height	(in)	93.3	
Overall length	(in)	111.6	
Overall width	(in)	41	
Fork size, Thick/Width/Length	(in)	1.4/4/45.2	
Fork adjust width	(in)	8.7-28	
Reach Distance	(in)	19.7	
Turning radius	(in)	67	
Charger	(in)	24V/40A	
Driving Motor	(V/A)	AC 24V/2500W	
Steering Motor	(V/W)	24V/200W	
Lifting Motor	(V/W)	24V/3000W	
Battery voltage	(V/Ah)	24V/270Ah	
Service Weight	(lb.)	4200	

The EKKO EH15T Moving Mast Walkie Reach Truck is designed with the combination of the versatility of a forklift, reach truck and a walkie stacker. It is ideal for loading and unloading trucks, loading docks, stock rooms, manufacturing floors and warehousing.

Made from high quality steel and components with durable quality drives to withstand any terrain, usage, impact and directional changes for the use of any application with confidence and assurance.

- Load Capacity 3300 lb.
- Raised Height 138" (11.5ft)
- Reach Distance of 19.7"
- Adjustable Forks 8.7-29.1"
- Fork Length 45.3"
- Curtis Instrument Controlle
- EPS (Electronic Power Steer
- 24V AC Drive Motor
- 24V Lift Motor
- Battery 24V/270Ah
- Polyurethane Wheels
- Ergonomic Handle and Cont.
- Steel Construction
- · Robotic Welding
- Charger
- · 3 Year Limited Warranty







WALKIE REACH TRUCK EH15T SERIES





EH15T SERIES

Superior quality, maneuverable, compact, and durable for all your material handling applications. Ideal for small aisles and areas.

WEIGHT CAPACITY: 3300 lbs. @ 24" load center

LIFT HEIGHT: 138" or 216" (11.5 ft. or 18 ft)

FORK LENGTH: 45.2"

MAST HEIGHT: 93.3" or 97.3"

TURNING RADIUS: 67"

TILT: 2/5 degree

EXTENDED REACH: 19.7" **FREE LIFTING HEIGHT:** 68"

INTEGRAL BATTERY / CHARGER: 24V 270-400AH, 24-volt Industrial batteries with external direct connect 110A 110VAC plug-in automatic 24V/40-50A

charger (both Included)

BRAKING: Electromagnetic Brakes

SPEED TRAVEL: 3.7 mph empty; 3.5 mph loaded

LIFTING SPEED: 5.1 ips empty; 4 ips loaded

LOWERING SPEED: 4.7 ips empty; 5.3 ips loaded

DRIVE WHEELS: 8.25" x 2.5" cushion

LOAD WHEELS: (2) 8.25" x 2.5" cushion

HYDRAULICS LIFTING MOTOR: 24V 3000 Watt lifting motor with hardened chrome moly steel for durability.

DRIVE MOTOR: 24V 2500 Watt AC drive motor for efficiency and high torque.

STEERING MOTOR: EPS (Electronic Power Steering) 24V 200 Watt

AC CONTROLLER: 24V CURTIS Instrument provides performance through entire range of speed; Constant travel speed regardless of load; Battery discharge indicator combination gauge.

BRAKES: Electro-magnetic braking for secure stopping power; Electronic neutral braking for accurate control.

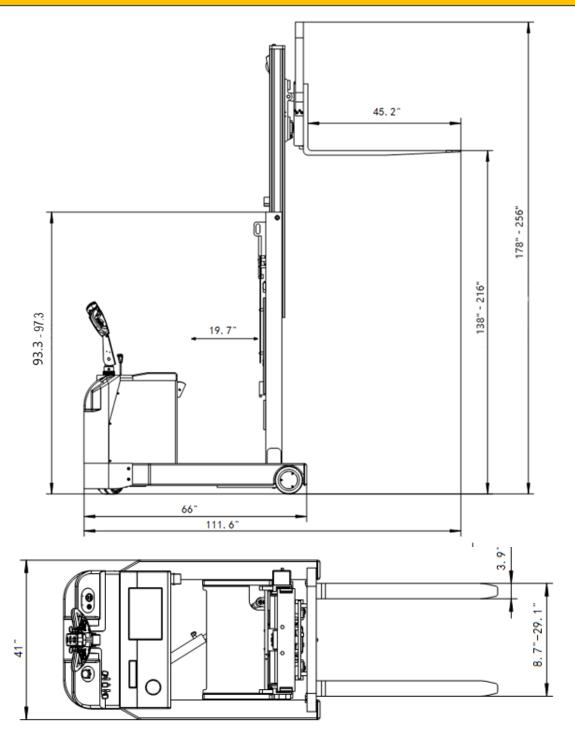
OPERATOR CONTROLS: EPS (Electric Power Steering), tilt lifting, lowering, horn functions are located in the ergonomic handle; Belly button reverse safety feature allows the unit to stop and reverse to avoid collision or injury.

CHASSIS AND MAST: Robotic Welding; Heavy duty steel chassis with I-beam mast for durability; Telescoping mast.



Walkie Reach Truck





MODEL#	MAST	LIFT HEIGHT	MAX MAST HEIGHT	TOTAL LENGTH	SERVICE WEIGHT
EH15T	93.3"	138"	178"	111.6"	4200
EH15TH	97.3	216"	256"	111.6"	4915

